



# 300Mbps Wireless N Ceiling Mount Access Point

## **EAP110**

## ■ Highlights

- Wireless N speed up to 300Mbps
- EAP Controller Software enables administrators to easily manage hundreds of EAPs
- Supports passive PoE for convenient installation
- Ceiling mounting design with chassis make it easy to deploy on a wall or ceiling
- Captive portal provides one convenient method of authentication for Wi-Fi guests
- Multi-SSID divides multiple wireless networks for different users
- Enterprise class Wi-Fi security help to decrease network security threats.

## Overview

The TP-LINK's EAP110 business Access Point provides a flexible, easy-to-deploy, manageable and robust security business-class wireless network solution. Simple mounting design to easily mount to a wall or ceiling. WLAN configuration and management are simplified through centralized management software. EAP110 also features captive portal and auto RF management, making it ideal for the high-density, intensive demanding businesses environment, include campus, hotels, malls and offices.



#### Standards

■ IEEE 802.11b/g/n

#### Functionality

- Multi-SSID
- Load Balance
- Wireless Schedule
- QoS (WMM)
- Automatic Channel Assignment
- Transmission Power Adjustment

#### Security

- Captive Portal Authentication
- Wireless MAC Address Filtering
- Isolation between Clients
- SSID to VLAN Mapping
- Rogue AP Detection
- 802.1X Support
- WEP, WPA/WPA2-PSK, WPA/WPA2-Enterprise Encryption

#### Hardware

- 1 Fast Ethernet Port
- 2\*3dBi Internal Antennas
- Dimensions: 7.1\*7.1\*1.9 in. (180\*180\*47.5mm)

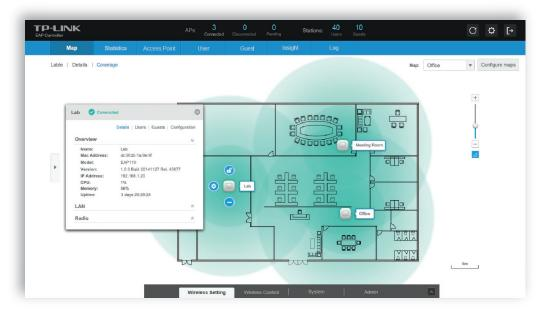


Details:http://www.tplink.com/en/ Support/ German/Austrian/Swiss users are not included

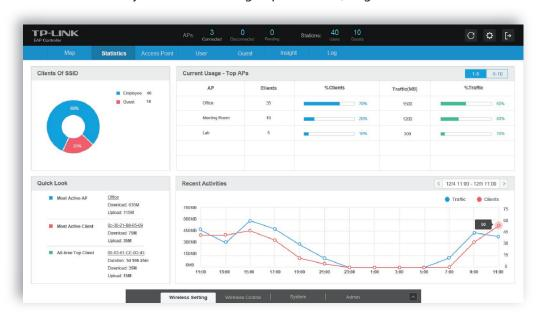
## **EAP Controller Software**

## - simple and scalable business Wi-Fi management

The EAP Controller Software enables administrators to manage hundreds of EAPs easily from any PC on the network. Includes such administrative features as centralized configuration, real-time monitoring, and graphical analysis of network traffic.



- Free controller software, no expensive hardware controller required
- Easy-to-use, no special training necessary
- Upload floor plans for a more intuitive Wi-Fi management
- Advanced security features including Captive Portal, Rogue AP Detection



Real-time monitoring of your wireless network

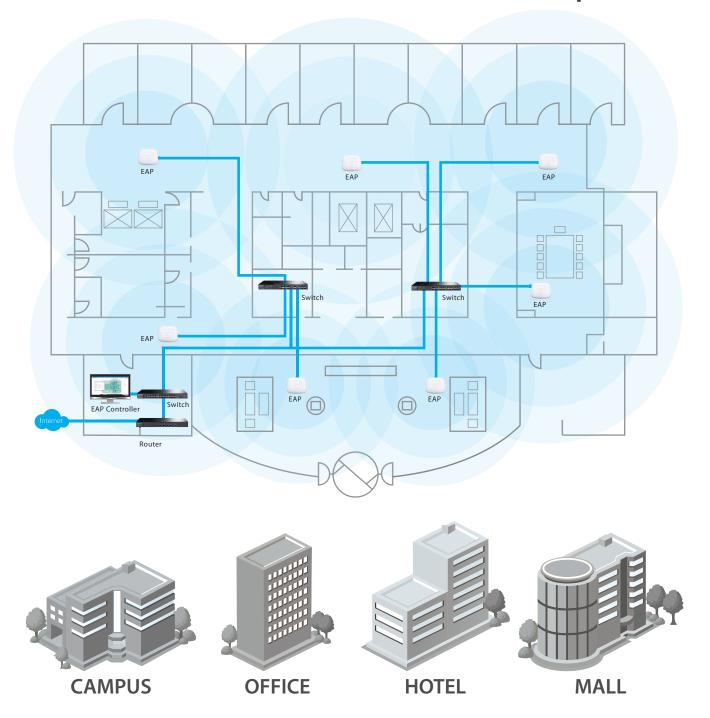
- Directly view traffic on any individual AP on the network
- Graphical activity of clients connected to the network
- Visual analytics of overall network usage and traffic distribution



# ■ Typical Applications

EAP110 is specially designed for the high-density, intensive demanding businesses environment, include campus, hotels, malls and offices.

# WLAN Solution for Hotel as an Example





# **■** Specifications

MODEL	EAP120	EAP110
Name	300Mbps Wireless N Gigabit Access Point	300Mbps Wireless N Access Point
MAIN DESIGN		
LAN Interface	Gigabit Ethernet (RJ-45) Port *1	10/100Mbps Ethernet (RJ-45) Port *1
Wireless Frequency	2.4GHz	
Wi-Fi Standards	IEEE 802.11b/g/n	
Maximum Data Rate	Up to 300 Mbps	
Internal Antennas	2* 4dBi	2* 3dBi
Max Rf Transmit Power <sup>1</sup>	26dBm	
Power over Ethernet (PoE)	IEEE 802.3af	24V Passive PoE
<b>CENTRALIZED MANAGEMEN</b>	IT	
Cluster	•	-
Max APs in One Cluster	24	-
EAP Controller Softaware		•
SECURITY		
Captive Portal Authentication		•
Wireless MAC Address Filtering		•
Wireless Isolation between Clients		•
SSID to VLAN Mapping		•
Rogue AP Detection		•
WEP Encryption	64/128/152-bit	
WPA/WPA2-Personal Encryption		•
WPA/WPA2-Enterprise Encryption		•
802.1X Support		•
WIRELESS FUNCTION		
Multiple SSIDs	8	
Enable/Disable Wireless Radio	•	
Automatic Channel Assignment		•
Transmit Power Control	Adjust Transmit Power on dBm	
QoS(WMM)		•
Load Balance		
Wireless Schedule	•	
Wireless Statistics	Based on SSID/AP/Client	
SUPPORTED DATA RATES		
802.11n	6.5 Mbps to 300 Mbps (MCS0 - MCS15, HT 20/40)	
802.11g	6, 9, 12, 18, 24, 36, 48, 54 Mbps	
802.11b	1, 2, 5.5, 11 Mbps	

<sup>&</sup>lt;sup>1</sup> Maximum transmit power is limited by local regulatory settings



MANAGEMENT		
LED ON/OFF Control		
Management MAC Access Control	<	
Web-based Management	HTTP/HTTPS	
Telnet	•	
CLI (Command Line Interface)	-	
SNMP	v1,v2c	
System Logging	Local/Remote Syslog	
Email Alerts	<	
<b>PHYSICAL &amp; ENVIRONMENT</b>		
Power Supply	PoE or External 12VDC / 1A Power Supply	24VDC / 1.0A Passive PoE Supply
Maximum Power Consumption	4.4 watts	7.7 watts
Console Port	RJ45*1	-
Physical Security Lock	Kensington Lock Slot	
Button	Reset Button, Power On/Off Button	Reset Button
Watch Dog	<	
Dimensions (W * D * H)	7.1 x 7.1 x 1.9 in. (180*180*47.5mm)	
Mounting	Ceiling /Wall mounting (Kits included)	
OTHERS		
Certification	CE, FCC, RoHS	
Package Contents	300Mbps Wireless N Gigabit Ceiling Mount Access Point EAP120 Power Adapter, Mounting Kits, Resource CD, Installation Guide	300Mbps Wireless N Ceiling Mount Access Point EAP110 Passive PoE Adapter, Power Cord, Mounting Kits, Resource CD, Installation Guide
System Requirements	Microsoft Windows 8/7/Vista/XP	
Environment	Operating Temperature: 0°C~40°C (32°F~104°F); Storage Temperature: -40°C~70°C (-40°F~158°F); Operating Humidity: 10%~90% non-condensing; Storage Humidity: 5%~90% non-condensing;	